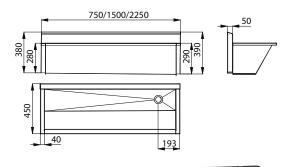
# Stainless Steel Washing Mangers


# Stainless Steel Medical Mangers SLUN 54 - 56, Washing Mangers SLUN 50E(T) - 53E(T)





### **Dimensions:**





## **Characteristics:**



- suitable for medical facilities
- stainless steel wall hung medical mangers
- SLUN 54 750 mm, SLUN 55 1500 mm, SLUN 56 2250 mm
- different lenghts could be made to order
- siphon hole is standardly on the right side (could be changed to order)
- material CrNi (AISI-304)
- brushed finish

# **Supply Specification:**

supply No. 93540 stainless steel medical manger;

supply No. 93550 siphon; mounting set SLUN 55

**SLUN 56 supply No. 93560** 

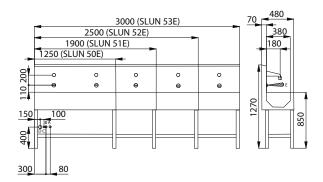
### **Characteristics:**

- stainless steel floor standing mangers with integrated electronics
- SLUN 50E, ET lenght 1250 mm (2 pcs. of electronics) SLUN 51E, ET lenght 1900 mm (3 pcs. of electronics)
- SLUN 52E, ET lenght 2500 mm (4 pcs. of electronics)
- SLUN 53E, ET lenght 3000 mm (5 pcs. of electronics)
- different lenghts could be made to order
- material CrNi (AISI-304)
- water temperature regulated by angle valves (models with E index) or by thermostatic valve (models with ET index)

Technical Specification: see SLUN 04E, SLUN 07E

brushed finish

# **Dimensions:**



**Supply Specification:** 

- supply No. 93501 stainless steel automatic **SLUN 50E** - supply No. 93511 washing manger; **SLUN 51E SLUN 52E** - supply No. 93521 electronics; spouts; - supply No. 93531 electromagnetic valves **SLUN 53E** SLUN 50ET – supply No. 93503 (depends on number of SLUN 51ET – supply No. 93513 electronics); connecting SLUN 52ET – supply No. 93523 hoses; angle valve with SLUN 53ET – supply No. 93533 a filter and non-return

valve (2 pcs.); siphon, thermostatic valve (only for models with "ET" index)

A - cold water inlet (female thread G 1/2") B - hot water inlet (female thread G 1/2'

C - feed cable from the power supply 24V DC

D - waste outlet

E - active range

### Recommended Accessories for SLUN 50E(T) - 53E(T):

SLZ 01Y - supply No. 05012 external power supply 230/24V DC for operating of max. 1 pc. of SLUN 50E(T) (see page 118) SLZ 01Z - supply No. 05011 external power supply 230/24V DC for operating of max. 1 pc. of SLUN 51E(T) or SLUN 52E(T) (see page 118)

- supply No. 05030 switched power supply 230/24V DC for operating of max. 1 pc. of SLUN 53E(T) (see page 118) - supply No. 07030 universal remote control for an adjustment of parameters of all products with infra-red

electronics (see pag 115)